
M®8OO™

INVESTMENT ANALYSIS SERIES BOND ANALYSIS*





Model CX8106 Use with ATARI® 800™ PERSONAL COMPUTER SYSTEM

TABLE OF CONTENTS

PREFACE

- 1 AN INTRODUCTION TO BOND ANALYSIS
- 2 SETTING UP YOUR ATARI® 800TM PERSONAL COMPUTER SYSTEM
- 3 RUNNING A PROGRAM Entering Data
- 4 BOND YIELD
 BOND YIELD User Input Required
- 5 BOND PRICE AND INTEREST
 BOND PRICE AND INTEREST User Input Required
- 6 BOND ANALYSIS FORMULAS Bond Price and Interest Bond Yield

GLOSSARY

REFERENCES

PREFACE

The **BOND ANALYSIS** Program is an investment analysis aid. This manual is designed for users who are familiar with bond investments. This manual is not intended as a tutorial. It is a guide to the use of the BOND ANALYSIS Program diskette.

This manual contains eight sections to guide you through two BOND ANALYSIS Programs, as well as setting-up your ATARI® 800 Personal Computer System, and interpreting the computations provided by the program. It also includes a glossary and bibliography for futher reference.

NOTE: Neither ATARI nor the author of this computer program will be responsible for any loss, including loss of profit, as a result of using the information in this program for investment purposes.

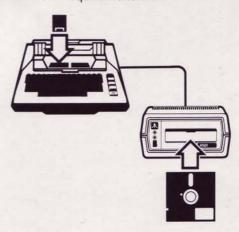
1 AN INTRODUCTION TO BOND ANALYSIS

The ATARI® BOND ANALYSIS diskette is made up of two different bond programs; BOND YIELD and BOND PRICE AND INTEREST. With the BOND ANALYSIS diskette and your ATARI 800TM Personal Computer System you will be able to calculate the yield to maturity of a bond given the annual coupon, the par value or redemption price at maturity, the current market price, and the length of time until maturity. You can also calculate the price and accrued interest for a bond, given the coupon, par value, time until maturity, and the forecasted yield. Both programs offer program instructions and a sample problem. You will be able to select a novice or expert level for inputting data. A novice user is someone who is not familiar with the program. An expert user is someone who is familiar with the program. The novice level provides more prompts for data input. The expert level can be used once you are familiar with the data input format.

2 SETTING UP YOUR ATARI 800™PERSONAL COMPUTER SYSTEM

To use the BOND ANALYSIS Programs you will need the following ATARI equipment:

- ATARI 800 Personal Computer System
- ATARI 810TM Disk Drive
- ATARI BASIC (Computing Language) Cartridge, Model No. CXL4002
- ATARI Printer (optional)
- Minimum RAM Requirement: 24K



To connect your ATARI 800 Personal Computer System, use the following procedure:

- Verify that the TV Switch Box is connected and in the COMPUTER or GAME position.
- As shown in the ATARI 800 Operator's manual, install enough RAM Memory Modules to provide at least 24K RAM.

NOTE: This may be three 8K RAM Memory Modules, two 16K RAM Memory Modules, or one 8K plus one 16K RAM Memory Module.

- Install an ATARI BASIC (Computing Language) Cartridge into the LEFT cartridge slot on the ATARI 800 computer console.
- Verify that the AC Power Adaptor is plugged into a wall outlet (115 volt) and to the jack labeled **POWER IN** on the side panel of the computer console.
- Plug another AC Power Adaptor into a wall outlet (115 volt) and into the power jack (PWR) on your ATARI Disk Drive.
- Plug one end of the I/O Data Cord furnished with your disk drive into the plug labeled PERIPHERAL on the computer console, and the other end into either of the jacks labeled I/O CONNECTOR on the back of the disk drive.
- 7. If the ATARI 820TM or ATARI 822TM Printer is used, plug its I/O Data Cord into the unused I/O CONNECTOR on the back of the disk drive and into one of the I/O CONNECTORS on the back of the printer. If the ATARI 825TM Printer is used, refer to the ATARI 825 Printer Operator's Manual for correct connections and interface requirements. Plug the printer power cord into a wall outlet (115 volt).

NOTE: The BOND ANALYSIS Program is formatted to print out on an ATARI 40-column printer. If an ATARI 825 80-Column Printer is used, the printout may not be properly aligned.

- Verify that the ATARI 810TM Disk Drive is set to the correct DRIVE CODE NO. as shown in the ATARI 810 Disk Drive Operator's Manual.
- 9. Turn the disk drive POWER switch ON.
- When the BUSY light on the disk drive goes out, insert your ATARI BOND ANALYSIS Program diskette, and close the disk drive door.
- Turn the POWER switch on the computer console to ON and wait for the READY prompt to appear on your television screen.
- If an ATARI 40-column printer is used, turn the power switch (PWR) to ON.
- The ATARI logo will appear on the screen while the program loads into your computer's RAM memory.

3 RUNNING A PROGRAM

The BOND ANALYSIS Program begins with an ATARI logo and a selection MENU with two programs:


- BOND PRICE AND INTEREST
- 2. BOND YIELD

Type the number of the program you wish to use.

Each program begins with a descriptive paragraph following the ATARI and Control Data Corporation credits.

Each program may be run at either the novice level or the expert level. The novice level provides a dialogue between you and the computer. It explains each computer prompt. In the expert level you can type in all data input values on a single line. Each of these values must be separated by commas. All values must be entered in the correct order.





Entering Data

Your ATARI 800 Personal Computer System along with the BOND ANALYSIS Program will prompt (ask) you for data required to run a program. When the data is requested, type it, then press the RETURN key. The computer will not act on any data entered until the RETURN key is pressed. If more than one value is requested on a single line, separate the values by commas. If an insufficient number of values is entered, the program will continue to prompt with a question mark until all necessary values are entered.

All of the data you enter must be numeric. If non-numeric data is entered, the program will display:

ERROR - Invalid data. Resubmit it.

Each screen provides you with the option to print the screen display. The bottom of the screen will display:

Type P to print, RETURN to continue.

Typing automatically starts the printer if you have it properly connected to your ATARI Personal Computer System. (Refer to SETTING UP YOUR ATARI 800 PERSONAL COMPUTER SYSTEM for proper connection.) Additional printed copies may be obtained by typing again after each printout.

Do not type any data in inverse video or ATARI graphic character mode. Refer to your ATARI 800 Personal Computer System Operator's Manual for special characters and how to recover from them.

At the end of each program, the screen allows you the option to exit the program or run another problem. Pressing RETURN allows you to see the BOND ANALYSIS Program MENU again. Pressing Vallows you to run another problem. If you want to stop the BOND ANALYSIS that you are running, press System Reset. When the READY prompt appears on the screen again, you can begin either BOND ANALYSIS Program by typing:

RUN"D:BONDPRIC RETURN
(for BOND PRICE AND INTEREST)
RUN"D: BONDYIEL RETURN
(for BOND YIELD)

When entering years and months, it is customary to use integer years and a number of months less than 12, but the program interprets the entry 2.25 years and 26.1 months as 4 years and 5.1 months. Remember to place a comma between months and years. Always enter months, years or years, months in the order requested by the program.

4 BOND YIELD

The BOND YIELD Program computes the total yield of a bond held to maturity. It does not provide for state or federal taxes. The yield takes into account the appreciation to the par value from the current market price when bought at a discount or the depreciation to par value when bought at a premium. It also includes the current yield, or sum of the annual coupons.

This program can also be used to calculate the yield on a callable bond. Simply enter the call date in place of the maturity date.

This program is a modification of BONDYD by Professor J. Peter Williamson, Amos Tuck School of Business, Dartmouth College.

BOND YIELD User Input Required

Before starting the BOND YIELD Program you should be prepared to supply the following input data:

- ANNUAL COUPON (DOLLARS) This is the yearly interest received from a bond.
- REDEMPTION PRICE AT MATURITY (DOLLARS) This is the face or par value of the bond.
- PRESENT PRICE (DOLLARS) This is the current market price of the bond, also called purchase price.
- MATURITY (YEARS, MONTHS) This is the length of time until the bond matures. It is not entered as the date of maturity.

After all data has been entered, the program calculates the before tax yield, or the rate of return on the present price including the appreciation to par from the purchase price when bought at a premium.

The Shaded values indicate those that must be input by the user

Enter the following data items:
Annual coupon (dollars) 3

Redemption price (dollars) 100

Maturity (years, Months) 12,5

Yield to maturity (percent) 5.5

Coupan \$ 6.80 Redemption 100.00 \$ Maturity 12.00 years 5.00 months Yield 5.50 percent Price \$ 184.45 s 0.50 Type 2 to print, REFURE to continue

5 BOND PRICE AND INTEREST

When purchasing a bond you pay a purchase price plus accrued interest. The ATARI BOND PRICE AND INTEREST Program computes the correct price and accrued interest for a particular bond when given the annual coupon payment, redemption price at maturity, time to maturity, and the desired rate of return.

The price is determined by adding the present value of all future coupon payments to the redemption price at maturity and subtracting the accrued interest. The program assumes that all coupons are paid semiannually. If the time to maturity is an exact multiple of six months, and the purchase date is a coupon payment date, then the coupon due immediately is assumed to be received by the new owner.

If the time to maturity is twelve years and five months, and the coupon is paid semiannually, then the last coupon must have been paid one month ago, and the accrued interest will be for one month.

The BOND PRICE AND INTEREST Program is a modified version of BONDPR by PROFESSOR J. Peter Williamson, Amos Tuck School of Business, Dartmouth College.


BOND PRICE AND INTEREST User Input Required

Before starting the BOND PRICE AND INTEREST Program you should prepared to supply the following input data:

- ANNUAL COUPON (DOLLARS) This is the yearly interest income received from a bond.
- REDEMPTION PRICE (DOLLARS) This is the par or face value of a bond.
- MATURITY (YEARS, MONTHS) This is the length of time until the bond matures. It is not the date of maturity.
- YIELD TO MATURITY (PERCENTAGE) Enter the percentage of the yield you expect to receive on this bond. This yield includes the appreciation to par when purchased at a discount or the depreciation to par when purchased at a premium. This calculation does not take into account any state or federal tax computations.

After all data has been entered, the program calculates the price and accrued interest of the bond. This is the price and interest that you would pay in order to receive the yield to maturity that you expect. The accrued interest is calculated according to the length of time until maturity. The accrued interest would be due at time of purchase, and it is payable to the seller of the bond.





BOND ANALYSIS **FORMULAS**

The ATARI BOND ANALYSIS Programs use the following algorithms for their calculations.

BOND YIELD

The calculations used to predict the yield on a bond held to maturity are as follows:

C = semi-annual coupon

R = maturity price (redemption price)

P = present price M1 = maturity year

M2 = maturity month

M3 = time to maturity in semi-annual coupon

= number of coupons, including final coupon to M4

maturity

= time to next coupon period M₅

Y = .0001

U1 = market value of bond plus accrued interest

M41 = number of coupons minus one

Semi-annual amortization of the premium = d: $\mathbf{d} = (P - R) / (M4 + 1)$

Book value at maturity = **b**:

b = (P - D) * (M4 + 1)

Accrued interest:

C * (1 - M5)

The following formulas are used in the program:

Q = U1 * log (.0001 * M5)EYM41 = log (.0001 * M41)

 $EM4Y = \log (-M41 * Y)$

If the time to maturity is less than or equal to three years then the following calculations are performed:

EYM3 = log (-.0001 * M3)= R * log (-.0001 * M3)(C * log (.0001 * J))

Where J = time to next coupon period plus coupon period(J * log (.0001 * J))

(C * log (.0001 * J) + M3 * R * log (.0001 * M3))

= 2 * (log (Y) -1)= Y * 100

Where Y = percent of yield

If time to maturity is greater than three years, the following calculations are performed:

V1 =
$$\frac{C * (1 - \log (-M41 * Y))}{.0001}$$

$$V2 = R * log (-M41 * Y)$$

$$V3 = ((V2 * M4) - (P * M5) + (C/.00000001) * (1.0001 - (M4/log (.0001 * M41)) + ((C/.00000001) * (M41/log (.0001 * M41)))$$

$$D = O - (V1 + V2 + C)$$

If D/V3 is equal to zero then Y = 2 * (log (Y) -1)

Y = Y * 100 where Y = percentage of yield

If D/V3 is not equal to zero, then the yield is decreased and the above comparison is made again.

BOND PRICE AND INTEREST

C = yearly bond coupon R = redemption price M1 = maturity in years M2 = maturity in months Y = yield to maturity

Calculations are as follows:

Let M3 = M1 * 2 + M2/G6# of coupon periods to maturity

of whole coupon Let M4 = INT(M3)periods to maturity

Let M5 = M3 - M4time to next coupon

Let V1 = $C/2 * (1-(1+Y/2)^{(M4)})$ present value of future coupons

Let $V2 = R/(1 + Y/2^{(M4)})$ present value of principal at time of next coupon

= (V1 + V2 + C/2)value of the bond at pre-Let P ((1 + Y/2))-(C/2)*(1-M5)

accrued interest C/2 * (1-M5)

The above calculations were taken directly from the BOND PRICE AND INTEREST Program. It conforms to the following equation found in "INVESTMENTS" by J. Peter Williamson.

Price =
$$\frac{C * 1 - (1 + Y/2)^{-N1}}{\frac{Y}{2}} + \frac{R}{(1 + Y/2)^{N1}} + \frac{C}{2}$$

$$\frac{C}{2} + \frac{C}{2} + \frac{C}{$$

where P = price

C/2 = semiannual coupon

Y = yield

R = principal payment at maturity

N1 = number of half-years to maturity

N2 = time interval from the present to the time of the next coupon payment (in half-years)

GLOSSARY

YIELD

YIELD TO

MATURITY

TERM	DEFINITION
ACCRUED INTEREST	The amount of interest accumulated since last payment. It is included in the sale price of a bond.
CALLABLE BOND	The bond issuer may exercise the right, stated on the face of the bond, to retire (call) the bond before its maturity date.
DISCOUNT	The amount a bond may sell below its par value.
FACE VALUE	The amount that appears on the face of a bond.
MUNICIPAL BOND	A bond that is issued by a state or governmental agency.
PAR	The dollar value on which interest is figured on a bond.
REDEMPTION PRICE	The price at which a bond may be redeemed, at or before maturity.
REGISTERED BOND	A bond registered on the books of the issuing corporation.

current price.

maturity.

REFERENCES

- C. Colburn Hardy, Dun & Bradstreet's Guide to \$Your Investments\$, 1980-1981
- C. Norman Stabler, How To Read The Financial News, Tenth Edition, Barnes & Noble Books
- 3) Homer and Leibowitz, Inside The Yield Book, 1972
- Glenn G. Munn, Encyclopedia Of Banking And Finance, Seventh Edition, 1973
- 5) Jeffrey B. Little and Lucien Rhodes, *Understanding Wall Street*, Liberty Publishing Company, 1980
- J. Peter Williamson, Investments, Praeger Publishers, 1970

The BOND ANALYSIS Program diskette is a selection from the ATARI INVESTMENT ANALYSIS SERIES. The INVESTMENT ANALYSIS SERIES includes these programs:

- STOCK ANALYSIS Diskette Program (CX8107)
- MORTGAGE AND LOAN ANALYSIS Cassette Program (CX4115)
- STOCK CHARTING Diskette Program (CX8108)
- BOND ANALYSIS Diskette Program (CX8106)

LIMITED 90-DAY WARRANTY ON ATARI® PERSONAL COMPUTER PRODUCTS

ATARI, INC. ("ATARI") warrants to the original consumer purchaser that this ATARI Personal Computer Product (not including computer programs) shall be free from any defects in material or workmanship for a period of 90 days from the date of purchase. If any such defect is discovered within the warranty period, ATARI's sole obligation will be to repair or replace, at its election, the Computer Product free of charge on receipt of the unit (charges prepaid, if mailed or shipped) with proof of date of purchase satisfactory to ATARI at any authorized ATARI Service Center. For the location of an authorized ATARI Service Center nearest you, call toil-free:

In California (800) 672-1430 Continental U.S. (800) 538-8547 or write to:

Atari, Inc. Customer Service Department 1340 Bordeaux Drive Sunnyvale, CA 94086

YOU MUST RETURN DEFECTIVE COMPUTER PRODUCTS TO AN AUTHORIZED ATARI SERVICE CENTER FOR IN-WARRANTY REPAIR

This warranty shall not apply if the Computer Product: (i) has been misused or shows signs of excessive wear, (ii) has been damaged by being used with any products not supplied by ATARI, or (iii) has been damaged by being serviced or modified by anyone other than an authorized ATARI Service Center.

ANY APPLICABLE IMPLIED WARRANTIES, INCLUDING WARRANTIES OF MERCHANTABILITY AND FITNESS FOR A PARTICULAR PURPOSE, ARE HEREBY LIMITED TO NINETY DAYS FROM THE DATE OF PURCHASE. CONSEQUENTIAL OR INCIDENTAL DAMAGES RESULTING FROM A BREACH OF ANY APPLICABLE EXPRESS OR IMPLIED WARRANTIES ARE HEREBY EXCLUDED. Some states do not allow limitations on how long an implied warranty lasts or do not allow the exclusion or limitation of incidental or consequential damages, so the above limitations or exclusions may not apply to you.

This warranty gives you specific legal rights and you may also have other rights which vary from state to state.

The interest earned as a percentage of the

The percentage of return one expects to

receive from the purchase of a bond held to

DISCLAIMER OF WARRANTY ON ATARI COMPUTER PROGRAMS: All ATARI computer programs are distributed on an "as is" basis without warranty of any kind. The entire risk as to the quality and performance of such programs is with the purchaser. Should the programs prove defective following their purchase, the purchaser and not the manufacturer, distributor, or retailer assumes the entire cost of all necessary servicing or repair.

ATARI shall have no liability or responsibility to a purchaser, customer, or any other person or entity with respect to any liability, loss, or damage caused directly or indirectly by computer programs sold by ATARI. This disclaimer includes but is not limited to any interruption of service, loss of business or anticipatory profits or consequential damages resulting from the use or operation of such computer programs.

REPAIR SERVICE: If your ATARI Personal Computer Product requires repair other than under warranty, please contact your local authorized ATARI Service Center for repair information.

IMPORTANT: If you ship your ATARI Personal Computer Product, package it securely and ship it, charges prepaid and insured, by parcel post or United Parcel Service.